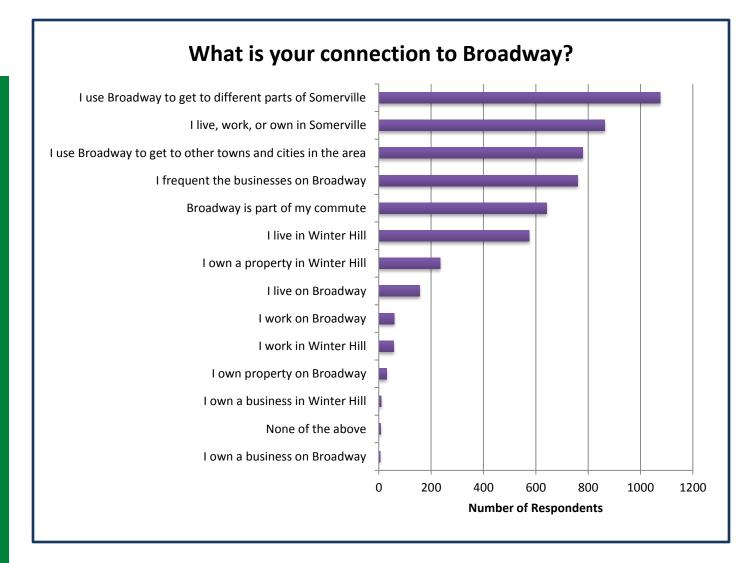




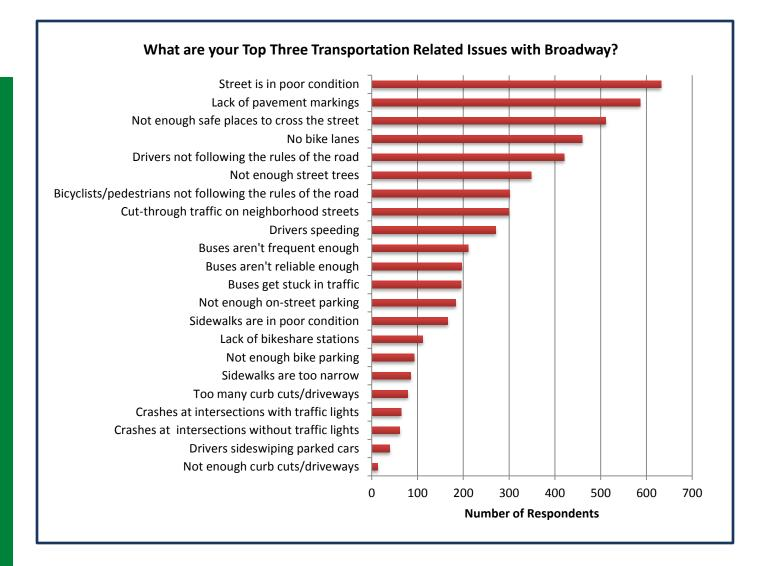
In March 2018, the City sent out a survey that asked for current experiences and impressions of Broadway. The link was open for a month and over 1,000 responses were received. The results of the survey are summarized in the charts to the right.







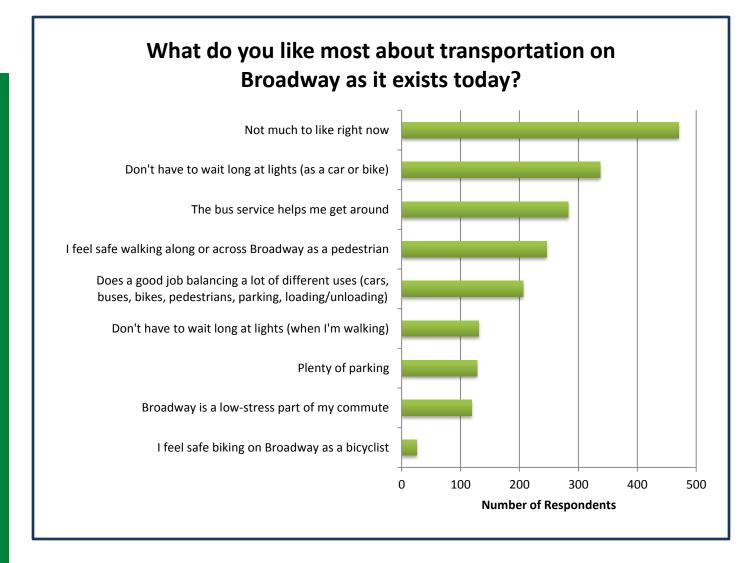
In March 2018, the City sent out a survey that asked for current experiences and impressions of Broadway. The link was open for a month and over 1,000 responses were received. The results of the survey are summarized in the charts to the right.







In March 2018, the City sent out a survey that asked for current experiences and impressions of Broadway. The link was open for a month and over 1,000 responses were received. The results of the survey are summarized in the charts to the right.

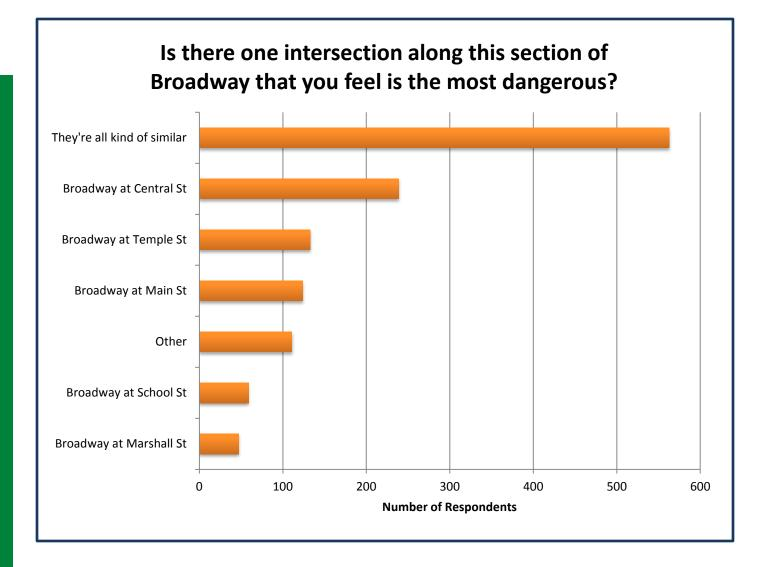






In March 2018, the City sent out a survey that asked for current experiences and impressions of Broadway. The link was open for a month and over 1,000 responses were received. The results of the survey are summarized in the

charts to the right.







Survey Results

In March 2018, the City sent out a survey that asked for current experiences and impressions of Broadway. The link was open for a month and over 1,000 responses were received. The results of the survey are summarized in the charts to the right.

